HQ15EN INSTALLATION MANUAL

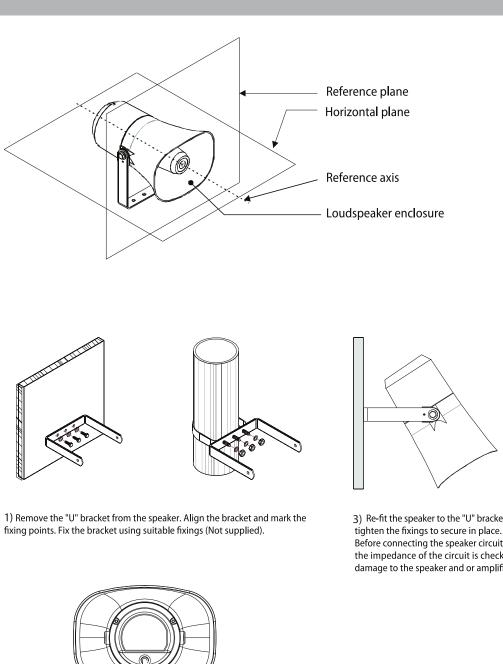


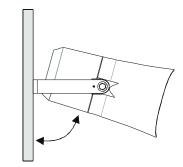
AMC 2017-001 Revision 2017-10-10

TYPE B

EN54-24:2008

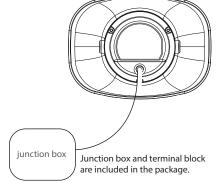
1438-CPR-0550



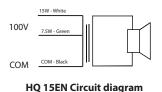


3) Re-fit the speaker to the "U" bracket. Position the speaker to the desired angle then tighten the fixings to secure in place.

Before connecting the speaker circuit to the power amplifier we strongly advise that the impedance of the circuit is checked to ensure it is fault free in order to prevent damage to the speaker and or amplification.



2) Connect speaker cable to audio line inside the electrical junction box, by using block terminal. The unused power tap should be isolated or fixed to free terminal block pin. Speaker's cable color and power: Black - COM, green - 7.5W, white - 15W.





Neries krantinė 14A, LT-48397 Kaunas, Lithuania Phone +370 37 308585, 308584 Fax +370 37 308583 E-mail info@amcpro.leuWeb www.amcpro.leu